

THE SUPPLY OF, POTENTIAL NEED FOR, AND GAPS IN CHILD CARE IN MICHIGAN IN 2019

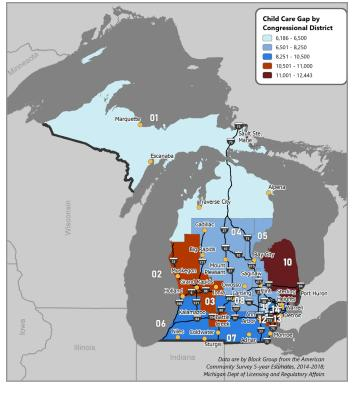
In recent years, there has been increasing bipartisan support at all levels of government to ensure working parents have access to high-quality, affordable child care. But amid these efforts, an important underlying question has yet to be answered: how much additional child care does the country need?

Without a clear understanding of the actual supply versus the need for care—the child care gap—it is impossible to quantify either the actual child care spaces needed or the corresponding costs associated with closing that gap. Without this information, America is unable to develop a plan to ensure that all families have access to affordable, reliable, and quality care for their children.

Incorporating the most comprehensive child care supply data collected from **Michigan** to date, and an advanced methodology incorporating parent choice, this analysis provides a long overdue starting point from which the country can understand how much child care is needed. With such data, policymakers can produce evidence-based strategies to improve the supply of child care in a manner that reflects the quantity and type of child care communities actually need.

## UNDERSTANDING PARENT CHOICE

As policymakers review this data and consider how and where to address child care gaps in their communities, it is especially important to consider parent choices and preferences. While this data can be used to calculate the amount of child care needed, the *potential need* for child care should not be construed with the *actual demand* for care. These findings offer a starting point from which **Michigan** can work to close its child care gaps, but more work needs to be done to both understand parent preferences and incorporate them into policy decisions at the federal, state, and local levels.

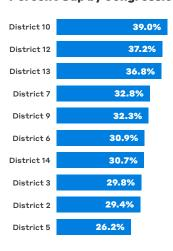


Supply Number of slots offered by legally operated and state-recognized providers

Potential Number of children aged birth through five with Need all available parents in the labor force

Number of children who potentially need care but whose families cannot reasonably access formal child care

## **Percent Gap by Congressional District**



Gap



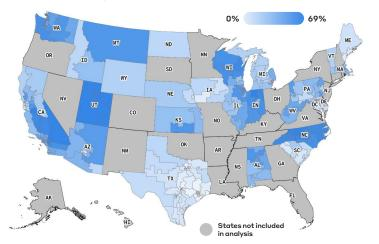
Michigan Child Care Gap Findings		
Potential Need <sup>1</sup>	439,040 children	
Supply <sup>2</sup>	307,890 slots	
Gap	132,390 children	
Percent Gap	30.2% of children	

Child Care Supply Across Michigan			
Facility Type	Count	Capacity	
Licensed Centers	3,747	273,060	
Licensed Family Homes	2,304	13,780	
Licensed Group Homes	1,631	19,510	
Additional facilities from Office of Head Start	33	1,240	
Department of Defense	1	300	

### NATIONAL COMPARISONS

BPC performed a child care gap analysis in 25 states. **Michigan's** statewide gap of **30.2%** is **lower** than the 25-state average. Rural communities in **Michigan** are **less underserved** than urban communities—**inconsistent** with trends across the 25-states.

#### **Percent Gap by District**



See the full report for additional data, the methodology, a discussion about how to properly interpret these findings, and to view an interactive map detailing child care access data by a number of other geographies.

## https://childcaregap.org/

https://bipartisanpolicy.org/early-childhood/ https://bipartisanpolicy.org/blog/parent-surveyresource-center/

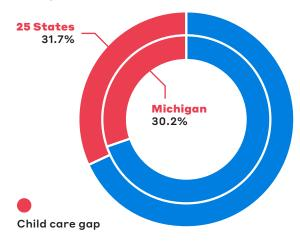
# 8,449,000 children

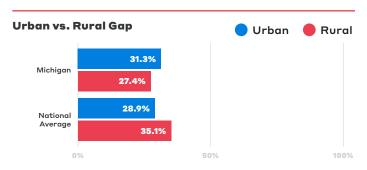
have the potential need for child care.

There is a supply of **5,901,320** child care slots.

Child care gap: **31.7%** of the potential need.

#### Michigan vs. National Percent Gap





- 1 U.S. Census Bureau. 2014-2018 American Community Survey 5-year Public Use Microdata Samples. December 17, 2019. Available at: <a href="https://www.census.gov/programs-surveys/acs/microdata/access.html">https://www.census.gov/programs-surveys/acs/microdata/access.html</a>
- 2 BPC worked directly with state child care and education agencies to build comprehensive datasets of each provider's location and capacity, as well as the federal Department of Health and Human Services and Department of Defense to incorporate Head Start and military child care data.