**BLS Federal-state cooperative** program: **Quarterly Census of Employment and Wages Erica L. Groshen** Commissioner **Bureau of Labor Statistics** 

> Commission on Evidence-Based Policymaking December 12, 2016



### Agenda

- QCEW general background
- Data acquisition
- Quality and curation
- Linking
- Uses and analysis
- Sustainable, scalable, matchable
- Archiving



# **QCEW general background**

- Essential economic information
  - Number of establishments
  - Monthly employment
  - Total and average wages
- Issued quarterly (frequent)
  - Available 6 months after quarter ends
- Published detail
  - Nation, states, MSAs and counties
  - By 6-digit NAICS industry
- Covers 96.5% of civilian employees
  - U.S., Puerto Rico and U.S. Virgin Islands



### **Data acquisition**

Fed-state cooperative program

- BLS provides funding, training, IT system, quality standards, processing, analysis, enhancements
  - \$58 million in FY2016; over half goes to states
  - 100 BLS and 300+ state employees
- State LMI agencies prepare and provide quarterly
  - UI tax micro data
    - Establishment-level
    - Within 15 weeks
- Shared governance council (BLOC)



# **Quality and curation**

- Working together to ensure gold-standard data
  - Acquiring
  - Transforming
  - Reviewing and editing
  - Processing
- Data enhancements
  - Annual Refiling Survey
  - Multiple Worksite Report
  - Linking...







# Linking

- Establishments linked across quarters to create longitudinal records
  - Sampling frame for BLS establishment surveys
  - Input to Local Area Unemployment Statistics
  - Source of Business Employment Dynamics (BED) and new variables
    - Births, deaths, expansions, contractions
    - Age, survival rates, firm size





#### **Uses and analysis**

An example of high-quality data BLS provides to inform smart, evidence-based decisions



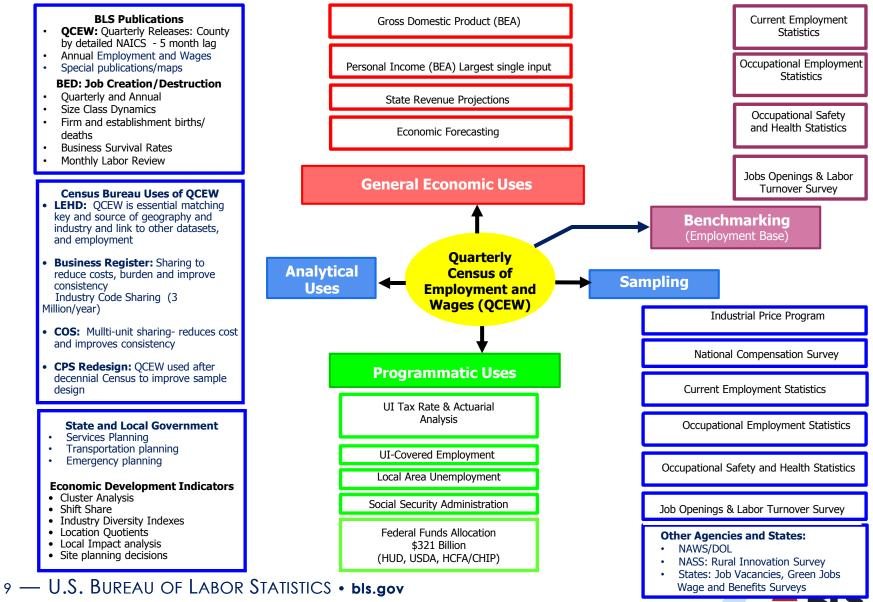


#### Uses and analysis – cont'd.

- QCEW's strong, wide user base
  - Bureau of Economic Analysis
  - Census Bureau
  - Outside researchers—top ranked
  - ▶ Programmatic
    - Employment and Training Administration
    - State and local government
  - Private sector
    - Modeling and weighting big data
    - Sales plans and location decisions
    - Forecasts

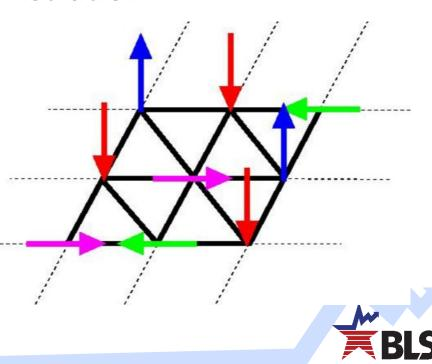


### Map of QCEW uses



#### Uses and analysis – cont'd.

- Users of BED job dynamics data include
  - Federal Reserve System
  - Small Business Administration
  - Academics



## Sustainable, scalable, matchable

QCEW can be leveraged for new uses with little to no additional:


- Respondent burden
- Cost
- Examples
  - Non-profit economy
  - Hurricane flood zone maps





# Sustainable, scalable, matchable – cont'd.

- More initiatives to leverage QCEW
  - Intra-BLS projects
    - Foreign Direct Investment
    - Quarterly Refiling Survey pilot
  - Enterprise data
  - Wage records





#### Archiving

Linked micro data 1990-present Confidential Unlinked micro data 1975-present Confidential Detailed tabulations 1975-present Public website





#### **QCEW bottom line**

- Product of robust Fed-state partnership
- Comprehensive, detailed, accurate, relevant and timely
  - Supports decentralized decision-making
  - Cannot be replicated by private sector
  - Underlies key official and nonofficial statistics
  - Serves all parts of country and economy
- Flexible—supporting modernization, add-ons, matching, modeling and upgrades to other programs

### QCEW: High-ROI component of our national informational infrastructure



# **Contact Information**

Erica L. Groshen Commissioner Bureau of Labor Statistics <u>www.bls.gov</u> 202-691-7800 groshen.erica@bls.gov

