Child Welfare Initiative 2023 Harris National Poll Results

November 8, 2023

Prepared by The Harris Poll on behalf of the Bipartisan Policy Center Bipartisan Policy Center



Methodology



၉၉९

Audience: 2,013 U.S. adults age 18+

Survey Timing: 15 minutes Fielded from June 29 – July 19, 2023



Mode:

The research was conducted online in the US by The Harris Poll on behalf of the Bipartisan Policy Center



Weighting:

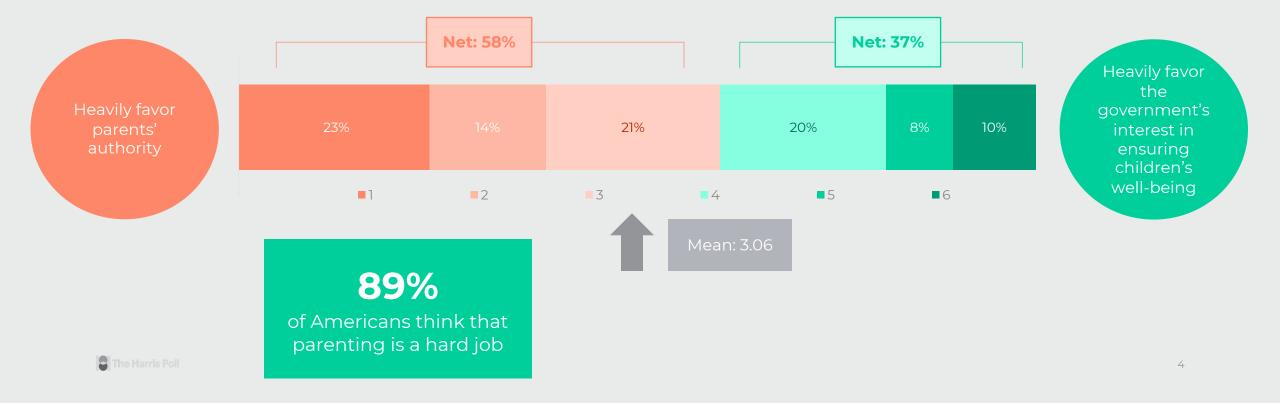
Data are weighted to ensure results are projectable to the U.S. general population as well as Georgia and Ohio populations, respectively

Largely, American adults, whether they are parents or not, understand that parenting is a difficult job and the majority tend to think that parents should have the authority to parent their children how they please.



6 in 10 adults lean towards favoring parents' authority to raise their children as they see fit

In your opinion, in balancing parents' authority with the government's interest in ensuring the well-being of children, should our country...?



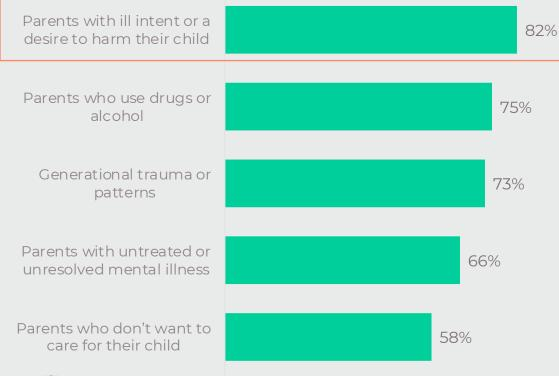
While child abuse is largely seen as an outcome of parents who want to harm their child, there is more room for redemption and second chances for neglectful parents.

Ultimately though, two-thirds of Americans think that overall, child neglect and abuse is intentional or willful on the parents' part, not simply a product of circumstances.

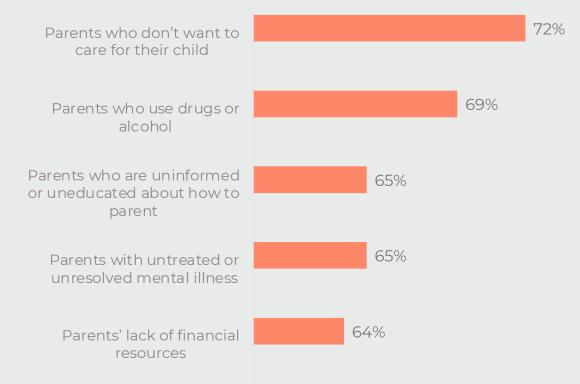


Child abuse is mostly attributed to parents with ill intent or a desire to harm their child, while neglect is attributed to a variety of possible factors

Perceived Top 5 Contributors to Child Abuse

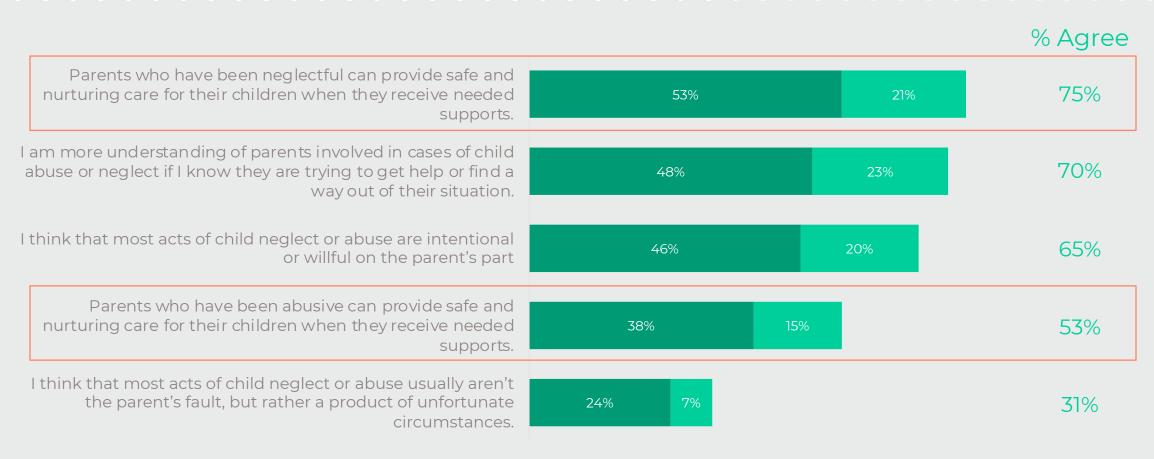


Perceived Top 5 Contributors to Child Neglect



The Harris Poll

3 in 4 Americans agree that parents who have been neglectful can care for their children when they receive needed supports; half say the same for abuse



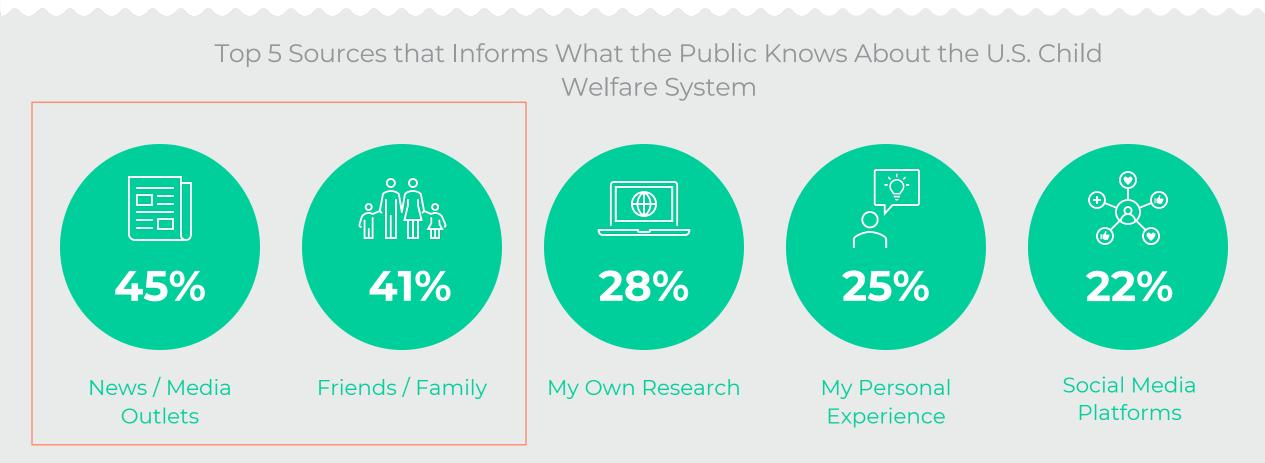
Most Americans know what they know about the US child welfare system through the media.

While they lean slightly more positively than negatively in their overall perception of the system, most err towards thinking that the system is broken and incapable of being fixed.

The American public understands that the system is overwhelmed and that most media coverage of the system only takes place when something bad happens.

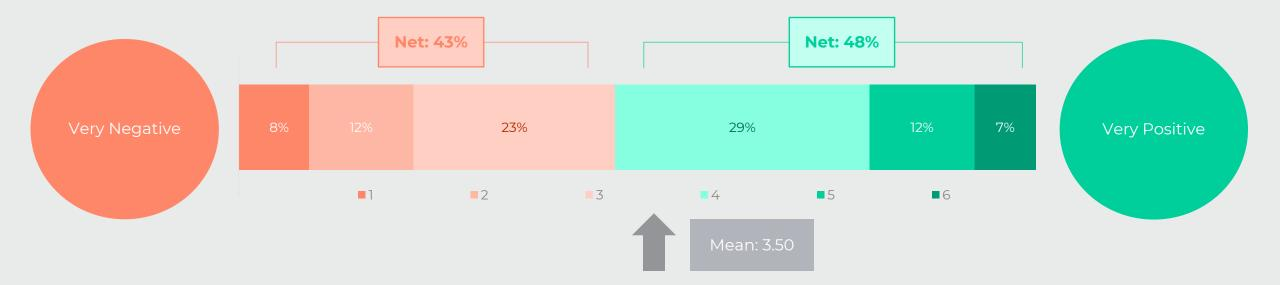


Americans mostly have learned what they know about the current child welfare system through news outlets and their friends or family

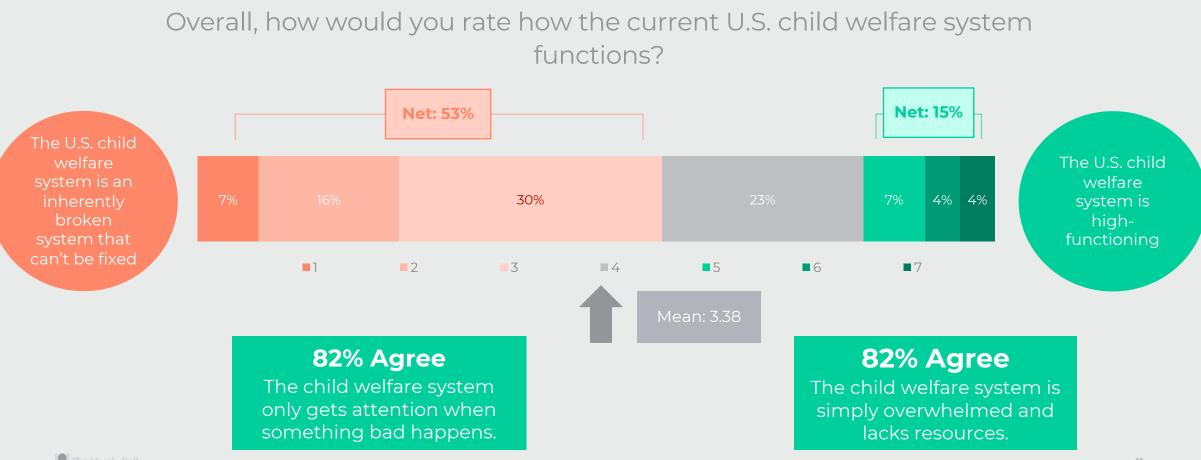


Americans lean slightly more positively than negatively in their overall perception of the system

Overall, how positive or negative is your perception of the current U.S. child welfare system?



But, in terms of the functionality of the current system, most think that at best the system functions the way that it was designed to operate



Adults see child welfare as a joint responsibility between gov agencies and community orgs with the exception of investigating reports

Entity Believed to be Primarily Responsible for Activities

Conducting investigations into allegations of abuse or neglect	56%		39%	
Ensuring that children who cannot safely remain with their parents have a temporary alternative home	34%		57%	9%
Finding alternative permanent homes for children who cannot be cared for by their parent	32%		58%	10%
Meeting the needs of children and parents who have been reported for abuse and neglect so that they can remain together	27%	(54%	9%
Meeting the needs of families to prevent abuse or neglect	21%	65%		13%
Mostly gov agencies Equally gov agencies and cor	mm / religious orgs	Mostly cor	nm / religious orgs	

The American public is split 50/50 in terms of familiarity with the US child welfare system.

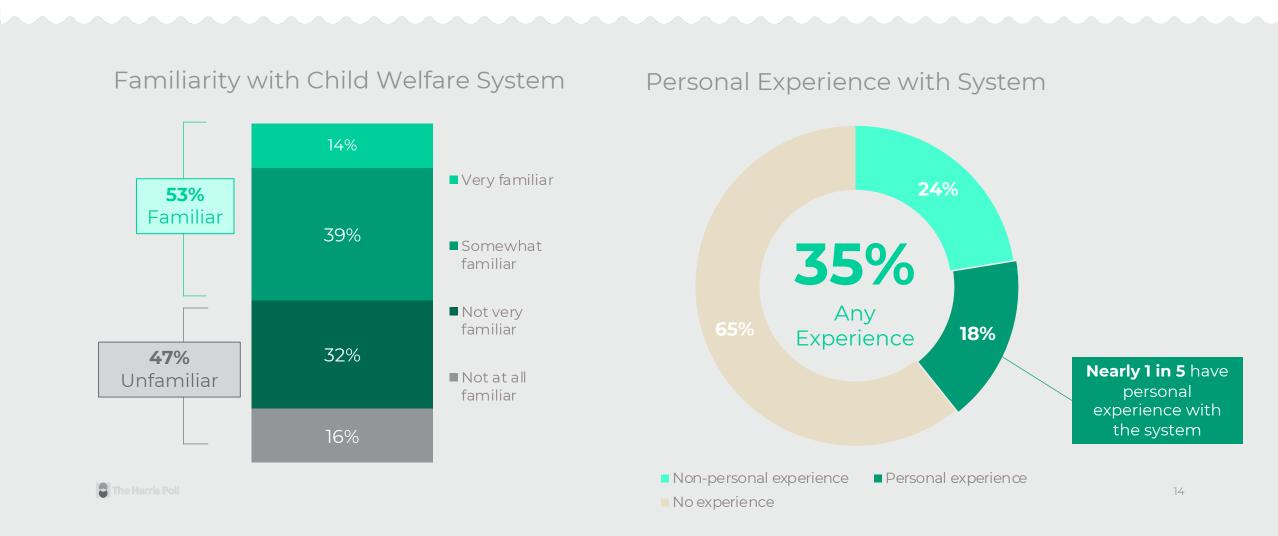
Adults appear similarly divided as to how the system should operate in an ideal world in terms of strengthening families vs. protecting children.

However, when presented with the tradeoffs and the gray area that authorities often face during investigations, they err on the safe side, saying that authorities should investigate all reports.



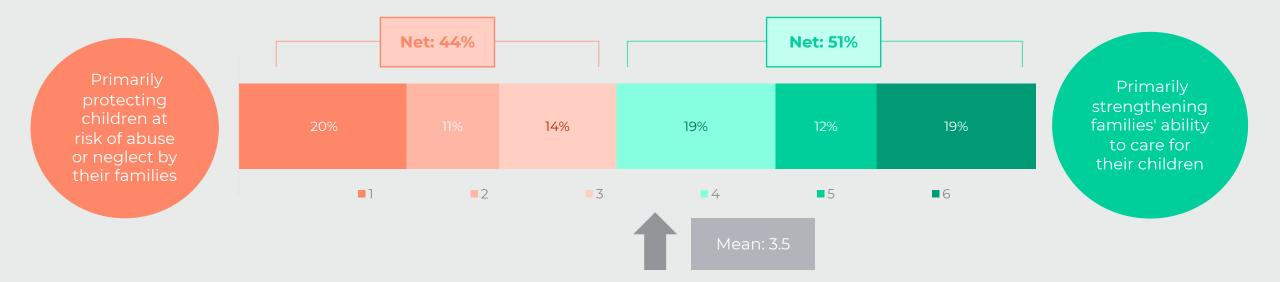
The Harris Poll

Familiarity with the child welfare system varies – half of Americans say they are familiar; half say they are not and over 1 in 3 have experience with the system



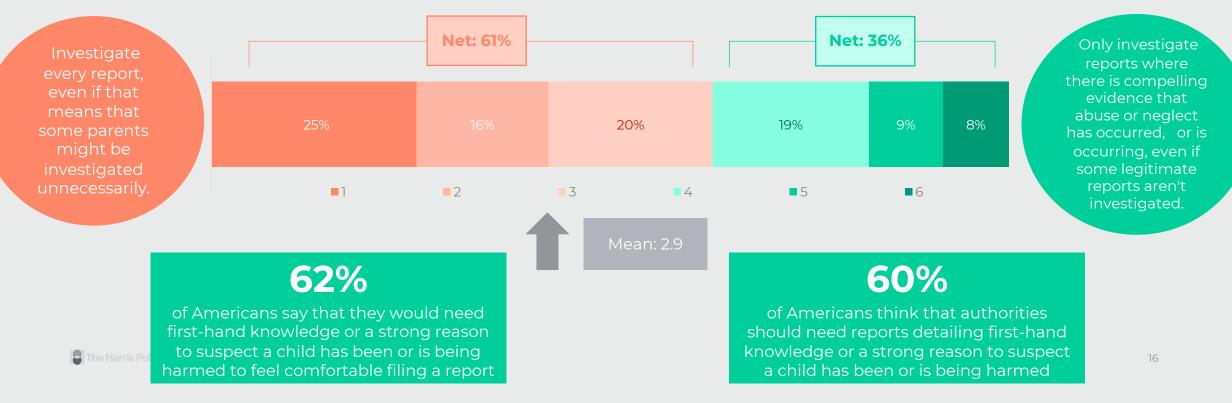
Americans slightly lean towards the welfare system's purpose being strengthening families over protecting children from their families

In an ideal world, which of the following statements most closely reflects your position on what the primary purpose of the child welfare system in this country should be?



Americans lean towards authorities investigating every report, even if that means that some parents might be investigated unnecessarily

In your opinion, which of the following statements most closely reflects your position on how the U.S. child welfare system should work when deciding whether to investigate reports of abuse or neglect in these scenarios?



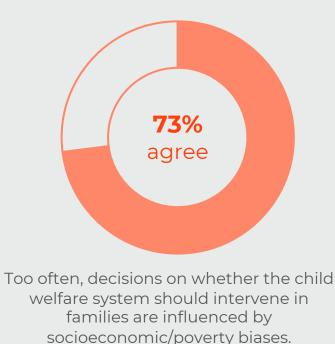
The public believes that most instances with evidence of abuse / neglect warrant investigation from CW authorities; are less clear on homelessness and hygiene

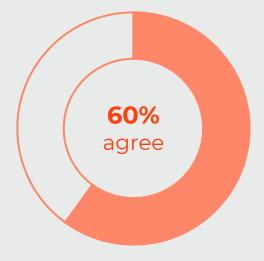
Instances When CW Should Investigate vs. Other Agency Should Offer Support

When a child has bruises, cuts, burns, or other indications of physical harm	88%			6%
When a newborn shows signs of exposure to substance use during pregnancy after being born	81%		13%	6%
When there is evidence of domestic violence/spousal abuse occurring in the child's home	79%		15%	6%
When there is evidence of a child's parent(s) abusing substances	76%		18%	7%
When a young child is left home alone unattended or unsupervised for any extended period of time	69%		21%	10%
When there is evidence of a child's parent(s) facing mental health challenges that could affect their ability to care for their	60%	319	%	9%
When a child regularly says they have had to skip meals because there isn't any food at home	54%	40%		7%
When there is evidence that a child routinely lacks basic hygiene	53%	36%		11%
When a family with children is experiencing homelessness	43%	49%		8%
The Harris Poll CW system should invest	stigate Other comm. agency should support	■ Not sure		17

However, most Americans think that decisions about intervention are influenced by socioeconomic or racial biases

Attitudes About Systemic Biases in Intervention Decisions





Too often, decisions on whether the child welfare system should intervene in families are influenced by racial biases.

The US public thinks that the system should keep children with their families in situations of child removal and that parents should have more time to address challenges.

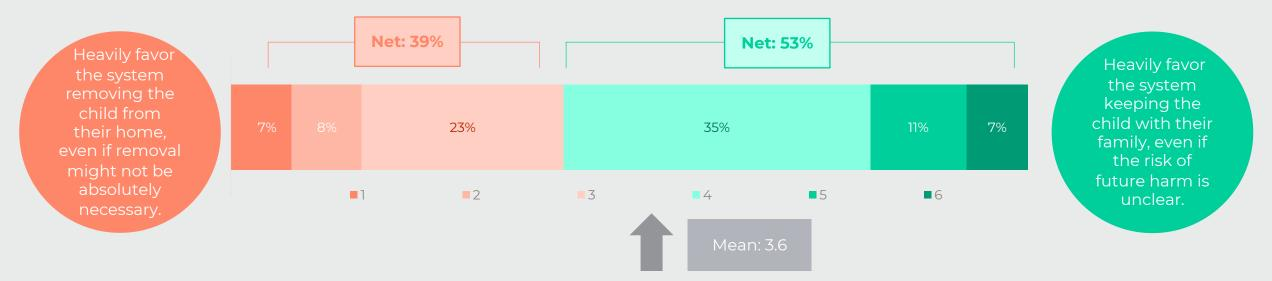
Before moving on to permanent rehoming, Americans feel strongly that any suitable extended family / kin options be exhausted first.

Further, if adoption must take place, biological parents should still be able to maintain safe and ongoing relationships with their children.



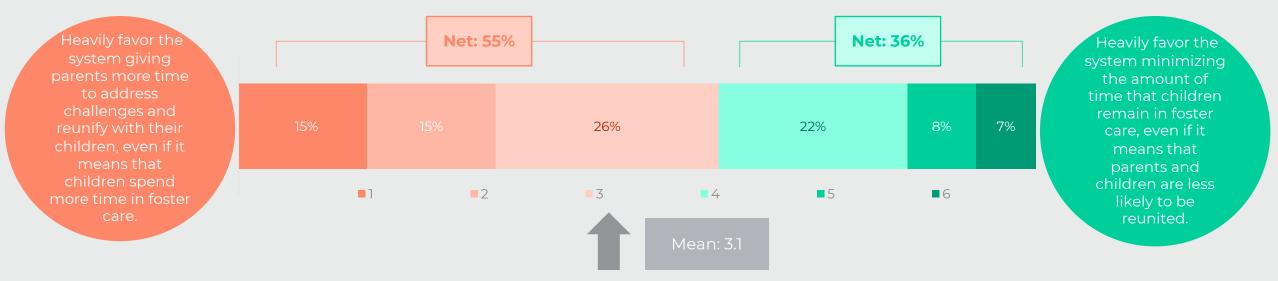
When it comes to removing a child from their family after an investigation, Americans lean towards the system keeping the child with their family

In your opinion, which of the following statements most closely reflects your position on how the U.S. foster care system should work when it comes to considering removing a child from their families?

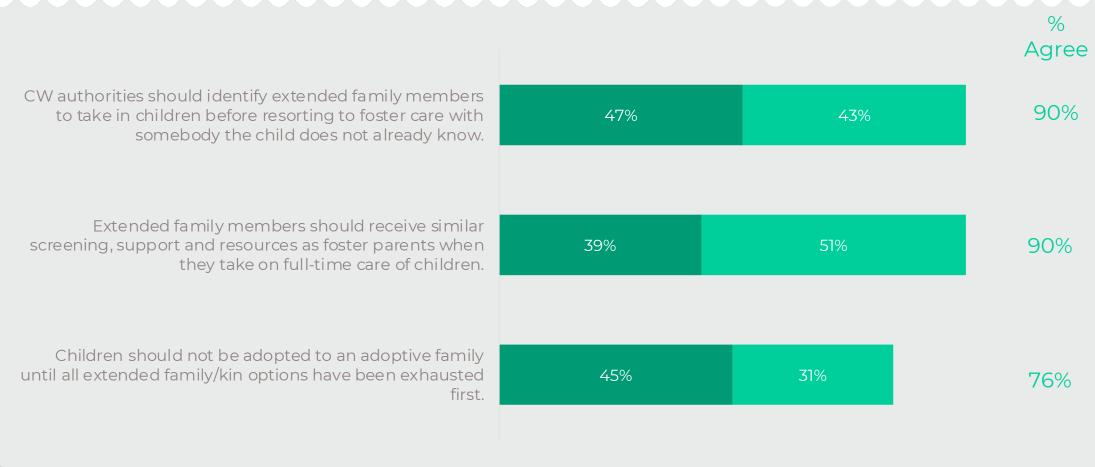


U.S. adults favor the system giving parents more time to address challenges and reunify, even if it means more time in foster care for their child

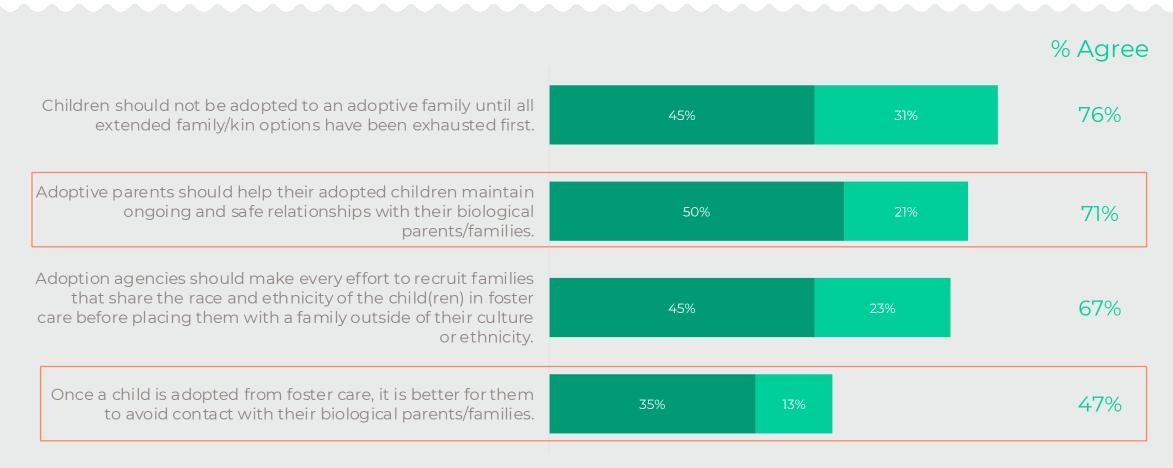
In your opinion, which of the following statements most closely reflects your position on how the U.S foster care system should work when deciding how long parents should be given to address challenges?



Americans agree that extended family should be given priority and supported when children require placement



Most Americans feel if adoption must take place, biological parents should still be able to maintain safe and ongoing relationships with their children



Method Statement:

The research was conducted online in the U.S. by The Harris Poll on behalf of Bipartisan Policy Center among 3,635 US adults aged 18+. The sample was divided into three groups: The national sample which included 2,013 respondents from all over the U.S., Georgia oversample which included 813 Georgia residents, and Ohio oversample with 809 Ohio residents. The survey was conducted from June 29 – July 19, 2023.

Data for the main sample is weighted where necessary by age, gender, race/ethnicity, region, education, marital status, household size, household income, and propensity to be online to bring them in line with their actual proportions in the population. Data for Georgia and Ohio oversamples is weighted where necessary by age, gender, race/ethnicity, education, marital status, household size, household income, and propensity to be online to bring them in line with their actual proportions in the population. them in line with their actual proportions in the population.

Respondents for this survey were selected from among those who have agreed to participate in our surveys. The sampling precision of Harris online polls is measured by using a Bayesian credible interval. For this study, the sample data is accurate to within the following percentage points using a 95% confidence level. This credible interval will be wider among subsets of the surveyed population of interest.

- Main sample, accurate to within ±2.9 percentage points Georgia Oversample, accurate to within ±4.6 percentage points Ohio Oversample, accurate to within ±4.8 percentage points

All sample surveys and polls, whether or not they use probability sampling, are subject to other multiple sources of error which are most often not possible to quantify or estimate, including, but not limited to coverage error, error associated with nonresponse, error associated with question wording and response options, and post-survey weighting and adjustments.